

# GOOLED

### GooLED-CIT-8650 Pin Fin Heat Sink Φ86.5mm for Citizen

#### **Features VS Benefits**

- \* The GooLED-CIT-8650 Citizen Pin Fin LED Heat Sinks are specifically designed for luminaires using the Citizen LED engines.
- \* Mechanical compatibility with direct mounting of the LED engines to the LED cooler and thermal performance matching the lumen packages.
- \* For spotlight and downlight designs from 1,600 to 4,400 lumen.
- \* Thermal resistance range Rth 1.85°C/W.
- \* Modular design with mounting holes foreseen for direct mounting of citizen COB series.
- \* Diameter 86.5mm standard height 50mm Other heights on request.
- \* Forged from highly conductive aluminum.

#### Zhaga LED engine and radiator assembly is a unified future international standardization

- \* Below you find an overview of Citizen COB's and LED modules which standard fit on the Pin Fin LED Heat Sinks.
- \* In this way mechanical after work and related costs can be avoided, and lighting designers can standardize their designs on a limited number of LED Pin Fin LED Heat Sink.







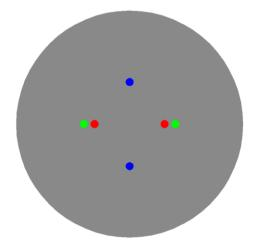












## Citizen LED Modules directly Mounting Options Citizen COB version 4, version 5, version 6 Series:

CLU046-12xxxx; CLU048-12xxxx; CLU048-18xxxx; CLU048-18xxxx;

## Citizen High intensity COB Series:

CLU731-12xxxx

With the Zhaga Book 3 holders for the green indicator marks. BJB holder: 47.319.2030.50; AAG.STUCCHI: 8102-G2 Without the holders for the blue indicator marks. Direct mounting with machine screws M3x6.5mm.

## **Citizen LED Modules directly Mounting Options**

Citizen COB version 4, version 5, version 6 Series:

CLU036-12xxxx

CLU038-12xxxx

#### Citizen High intensity COB Series:

CLU721-12xxxx

CLU711-12xxxx

With the Zhaga Book 3 holders for the green indicator marks. BJB holder: 47.319.2021.50; AAG.STUCCHI: 8101-G2 Without the holders for the red indicator marks. Direct mounting with machine screws M3x6.5mm.

With the LEDiL products:

Olivia series: FN14637-S

Ronda series: FN15xxx-xx;







GooLED-CIT-8650 Pin Fin Heat Sink Φ86.5mm for Citizen

## **Mounting Options and Drawings & Dimensions**

Example:GooLED-CIT-8650-B-1,2

Example:GooLED-CIT-86 1 - 2 - 3

1 Height (mm)

**Anodising Color** 

B-Black

C-Clear

**Z-Custom** 

Mounting Options - see graphics for details Combinations available

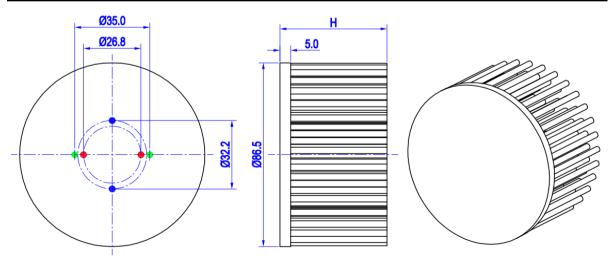
Ex.order code - 12

means option 1 and 2 combined

#### Notes:

- Mentioned models are an extraction of full product range.
- For specific mechanical adaptations please contact MingfaTech.
- MingfaTech reserves the right to change products or specifications without prior notice.

MOUNTING OPTION	Module type	Holder NO.	LEDiL products		THREAD	THREAD	THREAD HOLE
			Olivia series	Ronda series	INCEAD	DEPTH	DISTANCE
1	CLU036; CLU038 CLU721; CLU711	1	FN14637-S	FN15xxx-xx;	М3	6.5mm	26.8mm/ 2-@180°
2	· CLU046; CLU048 CLU731	/	/	/	M3	6.5mm	32.2mm/ 2-@180°
3		BJB Holder 47.319.2030.50	/	/	• МЗ	6.5mm	35.0mm/ 2-@180° (Zhaga book 3)
		AAG.STUCCHI 8102-G2					
	CLU036; CLU038 CLU721; CLU711	BJB Holder 47.319.2021.50	FN14637-S	FN15xxx-xx;			
		AAG.STUCCHI 8101-G2					



Tel:+86-769-39023131
Fax:+86-(020)28819702 ext:22122
Email:sales@mingfatech.com
Http://www.heatsinkled.com
Http://www.mingfatech.com





### The product deta table

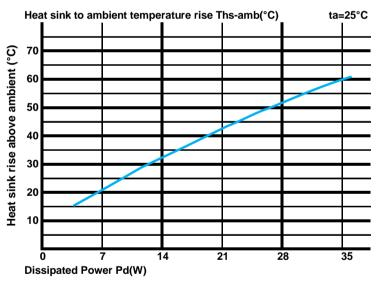


Model No.	GooLED-CIT-8650		
Heatsink Size	Ф86.5xH50mm		
Heatsink Material	AL1070		
Finish	Black Anodized		
Weight (g)	210.0		
Dissipated power (Ths-amb,50℃)	27.0 (W)		
Cooling surface area (mm²)	77577		
Thermal Resistance (Rhs-amb)	1.85 (°C/W)		

#### The thermal data table

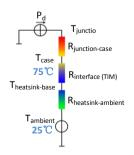
- \* Please be aware the dissipated power Pd is not the same as the electrical power Pe of a LED module.
- \*To calculate the dissipated power please use the following formula:  $Pd = Pe \times (1-\eta L)$ .
- Pd Dissipated power ; Pe Electrical power ;  $\eta L =$  Light effciency of the LED module;

Pd = Pe x (1-ηL)		Heat sink to ambient thermal resistance Rhs-amb (°C/W)	Heat sink to ambient temperature rise Ths-amb (°C)	
		GooLED-CIT-8650		
Dissipated Power Pd(W)	7.0	2.86	20.0	
	14.0	2.21	31.0	
	21.0	2.00	42.0	
	28.0	1.82	51.0	
	35.0	1.69	59.0	



- \*The aluminum substrate side of the package outer shell is thermally connected to the heat sink via TIM (Thermal interface material).
- $\label{thm:mingFa} \mbox{MingFa recommends the use of a high thermal conductive interface between the LED module and the LED cooler.}$

 $Either thermal\ grease, A\ thermal\ pad\ or\ a\ phase\ change\ thermal\ pad\ thickness\ 0.\ I-0.\ I\ 5mm\ is\ recommended.$ 



- \*Thermal resistance is a heat property and a measurement of a temperature difference by which an object or material resists a heat flow. Geometric shapes are different, the thermal resistance is different. Formula:  $\theta = (Ths Ta)/Pd$
- $\theta\,$  Thermal Resistance [°C/W] ; Ths - Heatsink temperature ; Ta - Ambient temperature ;
- \*The thermal resistance between the junction section of the light-emitting diode and the aluminum substrate side of the package outer shell is  $R_{junction-case}$ , the thermal resistance of the TIM outside the package is  $R_{interface (TIM)}[^{\circ}C/M]$ , the thermal resistance with the heat sink is  $R_{heatsink-ambient}[^{\circ}C/M]$ , and the ambient temperature is  $T_{ambient}[^{\circ}C]$ .
- \*Thermal resistances outside the package  $R_{interface \, (TIM)}$  and  $R_{heatsink-ambient}$  can be integrated into the thermal resistance  $R_{case-ambient}$  at this point. Thus, the following formula is also used:  $T_{junction} = (R_{junction-case} + R_{case-ambient})^{p} Pd + T_{ambient}$

Tel:+86-769-39023131 Fax:+86-(020)28819702 ext:22122

Email:sales@mingfatech.com Http://www.heatsinkled.com Http://www.mingfatech.com

